# 2019-2020 Session

Legislative Business Ratings







# Overview of the Legislative Business Ratings

Traditionally, NCFREE has released its Legislative Business Ratings (LBR) at the conclusion of the session of the North Carolina General Assembly that occurs in the odd-numbered year (what's commonly referred to as the 'Long Session').

But this year, NCFREE is updating its 2019 LBR to incorporate the General Assembly's actions during the 2020 session to provide relief to businesses and industries in response to the COVID-19 pandemic. Thus, this cumulative rating covers the entirety of both the 2019 and 2020 Legislative Session.

Consistent with previous versions of the LBR, NCFREE's analytical assessment of the business disposition of all 170 state House and Senate members is based on confidential input from a group of more than 300 business leaders, business trade association executives, and government affairs professionals.

This survey pool represents a diverse cross-section of business interests, with geographic diversity as well as an appropriate array relative to company size and scope, and industry sectors.

The 2019-2020 LBR contains two parts:


1

An **Objective** evaluation consisting of recorded votes taken during the 2019 and 2020 Legislative Sessions where the votes 'presented a clear philosophical division on key issues of interest and concern to the business community.' The vote could for a bill, an amendment, concurrence, or to override a veto.

2

A **Subjective** assessment, conducted in 2019, in which survey respondents rated every legislator based on the respondent's 'personal experience as to the percentage of time that legislator was supportive on issues important to the overall business climate of North Carolina.'

Those surveyed were asked to consider factors such as 'legislators making themselves accessible or information sharing and discussion, and maintaining a business-like approach to the conduct of legislative duties.' Respondents made this assessment using a 100-point scale (in 10-point increments) and were asked to rate only those legislators they knew and interacted with during session.



 $\bigcirc$ 

### Understanding the NCFREE Legislative Business Rating

The 2019-2020 LBR is the 2:1 weighted average of the 2019-2020 **Objective** and the 2019 **Subjective** ratings. Legislators who were the primary sponsors of legislation selected for the 2019 LBR were given a .25 "bonus" credit that was added to their individual rating.

The 2019-2020 final rating provides a straightforward metric: the closer the rating is to 100, the more aligned with the principles of free enterprise that legislator was during the 2019-2020 Session of the General Assembly.

NCFREE determined that the rating of 70 or higher indicates that a legislator can be counted on — both in votes cast as well as general disposition on business issues and in their approach to legislative duties — to consistently exhibit strong support for free enterprise, and comprise the solid base of business-minded legislators. Those with a rating between 70 and 55 are considered to be occasional in their support of free enterprise issues.

For additional information on our methodology and key votes, please refer to page 9.

## Senate LBR Table



|  |          |             | 2020               | 2019-2020      |
|--|----------|-------------|--------------------|----------------|
| Member   | District | 2019<br>LBR | Objective<br>Score | Session<br>LBR |
| Rick Horner  | 11       | 91.7        | 100                | 91.7           |
| Todd Johnson   | 35       | 90.1        | 100                | 90.1           |
| Eddie Gallimore  | 29       | 87.2        | 71.4               | 87.2           |
| Paul A. Lowe, Jr.  | 32       | 74.0        | 100                | 81.0           |
| Sam Searcy   | 17       | 73.6        | 100                | 79.1           |
| Robert B. (Ben) Clark                                      | 21       | 70.5        | 100                | 77.5           |
| Mike Woodard   | 22       | 70.8        | 100                | 77.4           |
| Daniel (Dan) Blue  | 14       | 75.4        | 71.4               | 73.6           |
| Erica D. Smith   | 3        | 63.7        | 87.5               | 68.9           |
| Milton F. (Toby) Fitch                                     | 4        | 58.7        | 100                | 68.0           |
| Jay Chaudhuri  | 15       | 49.7        | 87.5               | 60.8           |
| Kirk deViere   | 19       | 45.8        | 100                | 59.2           |
| Wiley Nickel   | 16       | 61.5        | 50                 | 57.1           |
| Terry Van Duyn   | 49       | 48.5        | 83.3               | 56.0           |
| Jeff Jackson   | 37       | 44.4        | 100                | 54.8           |
| Valerie Foushee  | 23       | 44.3        | 100                | 51.0           |
| Joyce Waddell  | 40       | 41.7        | 75                 | 48.3           |
| Michael Garrett  | 27       | 44.7        | 62.5               | 48.0           |
| Harper Peterson  | 9        | 44.7        | 57.1               | 45.4           |
| Mujtaba Mohammed   | 38       | 41.6        | 50                 | 43.8           |
| Gladys Robinson  | 28       | 32.9        | 62.5               | 42.1           |
| Natasha Marcus   | 41       | 26.2        | 75                 | 39.5           |
| Rob Bryan (Appointed 10.2.19)                              |          | n/a         | 100                | 100            |
| Henry M. Michaux<br>(Appointed 1.13.20) (Resigned 3.31.20) |          | n/a         | 100                | 100            |
| Natalie S. Murdock   |          | n/a         | 50                 | 50             |

The following Senators were was not present for any selected votes, and therefore were not included in NCFREE's 2020 Legislative Business Review:

David W. Craven, Jr., District 26 (Appointed 7.17.20) Dean Proctor, District (Appointed 8.10.20)

# House LBR Table

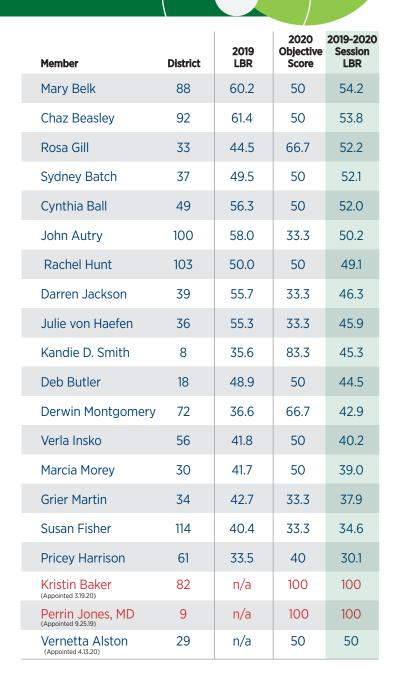
| Member                         | District | 2019<br>LBR | 2020<br>Objective<br>Score | 2019-2020<br>Session<br>LBR |
|--------------------------------|----------|-------------|----------------------------|-----------------------------|
| John R. Bell, IV               | 10       | 99.1        | 100                        | 99.1                        |
| Larry W. Potts                 | 81       | 99.1        | 100                        | 99.1                        |
| Jon Hardister                  | 59       | 93.7        | 100                        | 98.9                        |
| Chris Humphrey                 | 12       | 97.6        | 100                        | 97.6                        |
| Jerry Carter                   | 65       | 97.5        | 100                        | 97.5                        |
| Mark Brody                     | 55       | 97.3        | 100                        | 97.3                        |
| Patricia (Pat) McElraft        | 13       | 92.1        | 100                        | 97.2                        |
| John Sauls                     | 51       | 92.0        | 100                        | 97.1                        |
| Brenden Jones                  | 46       | 97.0        | 100                        | 97.0                        |
| Kevin Corbin                   | 120      | 96.7        | 100                        | 96.7                        |
| Julia C. Howard                | 77       | 96.7        | 100                        | 96.7                        |
| Wayne Sasser                   | 67       | 96.7        | 100                        | 96.7                        |
| Carson Smith                   | 16       | 96.7        | 100                        | 96.7                        |
| Jake Johnson (Appointed 8.2.19 | 113      | 91.5        | 100                        | 96.7                        |
| Jimmy Dixon                    | 4        | 96.6        | 100                        | 96.6                        |
| Jason Saine                    | 97       | 96.4        | 100                        | 96.4                        |
| Allen McNeill                  | 78       | 96.3        | 100                        | 96.3                        |
| Frank Iler                     | 17       | 91.2        | 100                        | 96.3                        |
| John Szoka                     | 45       | 96.1        | 100                        | 96.1                        |
| Destin Hall                    | 87       | 95.7        | 100                        | 95.7                        |
| Larry Yarborough               | 2        | 85.4        | 100                        | 95.7                        |
| Tim Moore                      | 111      | 95.6        | 100                        | 95.6                        |
| Lisa Stone Barnes              | 7        | 90.5        | 100                        | 95.6                        |
| Bobby Hanig                    | 6        | 95.6        | 100                        | 95.6                        |
| John A. Fraley                 | 95       | 95.5        | 100                        | 95.5                        |

| Member [                           | District | 2019<br>LBR | 2020<br>Objective<br>Score | 2019-2020<br>Session<br>LBR |  |
|------------------------------------|----------|-------------|----------------------------|-----------------------------|--|
| Ted Davis, Jr.                     | 19       | 95.3        | 100                        | 95.3                        |  |
| Larry Strickland                   | 28       | 95.3        | 100                        | 95.3                        |  |
| Kyle Hall                          | 91       | 95.3        | 100                        | 95.3                        |  |
| Holly Grange                       | 20       | 95.0        | 100                        | 95.0                        |  |
| David Lewis                        | 53       | 98.4        | 83.3                       | 94.9                        |  |
| Edward "Ed" Goodwin                | 1        | 94.8        | 100                        | 94.8                        |  |
| Steve Jarvis                       | 80       | 94.2        | 100                        | 94.2                        |  |
| Donny Lambeth                      | 75       | 94.2        | 100                        | 94.2                        |  |
| Debra Conrad (Resigned 7.31.20)    | 74       | 78.3        | 100                        | 94.0                        |  |
| Jeffrey McNeely (Appointed 7.5.19) | 84       | 93.8        | 100                        | 93.8                        |  |
| Hugh Blackwell                     | 86       | 73.2        | 100                        | 93.7                        |  |
| William D. Brisson                 | 22       | 91.8        | 100                        | 93.4                        |  |
| James (Jamie) Boles, Jr.           | 52       | 91.8        | 100                        | 93.4                        |  |
| Dennis Riddell                     | 64       | 86.7        | 100                        | 93.2                        |  |
| John A. Torbett                    | 108      | 91.3        | 100                        | 92.9                        |  |
| Stephen Ross                       | 63       | 86.1        | 100                        | 92.6                        |  |
| Donna McDowell White               | 26       | 90.7        | 100                        | 92.3                        |  |
| Dana Bumgardner                    | 109      | 91.9        | 100                        | 91.9                        |  |
| David Rogers                       | 112      | 84.5        | 100                        | 91.0                        |  |
| Patricia (Pat) Hurley              | 70       | 89.4        | 100                        | 91.0                        |  |
| Jeffrey Elmore                     | 94       | 80.4        | 100                        | 90.7                        |  |
| Kelly E. Hastings                  | 110      | 80.1        | 100                        | 90.3                        |  |
| Mitchell S. Setzer                 | 89       | 88.5        | 100                        | 90.1                        |  |
| Philip (Phil) Shepard              | 15       | 69.5        | 100                        | 90.0                        |  |
| D. Craig Horn                      | 68       | 83.4        | 100                        | 89.9                        |  |
|                                    |          |             |                            |                             |  |

# House LBR Table

| Member                          | District | 2019<br>LBR | 2020<br>Objective<br>Score | 2019-2020<br>Session<br>LBR |
|---------------------------------|----------|-------------|----------------------------|-----------------------------|
| John Faircloth                  | 62       | 86.4        | 100                        | 89.7                        |
| Michele D. Presnell             | 118      | 85.7        | 100                        | 88.9                        |
| Michael H. Wray                 | 27       | 84.9        | 100                        | 88.1                        |
| Sarah Stevens                   | 90       | 71.7        | 100                        | 88.1                        |
| Michael Speciale                | 3        | 84.2        | 100                        | 85.8                        |
| Keith Kidwell                   | 79       | 84.7        | 100                        | 84.7                        |
| Dean Arp                        | 69       | 91.8        | 100                        | 83.9                        |
| Jay Adams                       | 96       | 80.9        | 100                        | 83.7                        |
| Josh Dobson                     | 85       | 71.0        | 100                        | 83.7                        |
| Walter L. (Lee) Zachary         | / 73     | 80.5        | 83.3                       | 83.3                        |
| Harry Warren                    | 76       | 79.4        | 100                        | 82.7                        |
| Larry Pittman                   | 83       | 77.7        | 100                        | 81                          |
| Cecil Brockman                  | 60       | 75.6        | 75                         | 78.5                        |
| Charles Graham                  | 47       | 70.2        | 66.7                       | 78.3                        |
| George Cleveland                | 14       | 74.6        | 100                        | 78.3                        |
| Garland Pierce                  | 48       | 76.8        | 83.3                       | 78.2                        |
| William (Billy) Richardson      | 44       | 66.4        | 50                         | 77.8                        |
| Brian Turner                    | 116      | 77.5        | 83.3                       | 75.3                        |
| Nasif Majeed                    | 99       | 77.1        | 66.7                       | 75.0                        |
| Scott Brewer (Appointed 5.1.19) | 66       | 76.3        | 83.3                       | 72.6                        |
| Charles (Chuck) McGrady         | 117      | 67.6        | 100                        | 72.5                        |
| Howard Hunter, III              | 5        | 70.9        | 83.3                       | 72.3                        |
| Allison Dahle                   | 11       | 45.9        | 66.7                       | 71.5                        |
| Elmer Floyd                     | 43       | 74.6        | 50                         | 70.4                        |
| Terry Garrison                  | 32       | 70.0        | 66.7                       | 69.5                        |

| Member  | District | 2019<br>LBR | 2020<br>Objective<br>Score | 2019-2020<br>Session<br>LBR |
|---|----------|-------------|----------------------------|-----------------------------|
| Ray Russell                                   | 93       | 69.5        | 66.7                       | 69.4                        |
| Kelly Alexander                               | 107      | 73.5        | 66.7                       | 67.8                        |
| James Gailliard                               | 25       | 64.4        | 83.3                       | 67.8                        |
| Ashton Wheeler Clemmor                        | s 57     | 62.6        | 66.7                       | 67.4                        |
| Evelyn Terry                                  | 71       | 67.1        | 75                         | 66.8                        |
| Wesley Harris                                 | 105      | 66.2        | 66.7                       | 65.6                        |
| Marvin Lucas                                  | 42       | 64.5        | 75                         | 65.4                        |
| Graig Meyer                                   | 50       | 69.4        | 33.3                       | 62.6                        |
| Robert Reives                                 | 54       | 60.9        | 60                         | 62.5                        |
| Shelly Willingham                             | 23       | 66.5        | 66.7                       | 62.5                        |
| John Ager                                     | 115      | 66.2        | 66.7                       | 62.1                        |
| Brandon Lofton                                | 104      | 69.5        | 50                         | 62.0                        |
| Joe John                                      | 40       | 64.5        | 66.7                       | 60.5                        |
| Joe Sam Queen                                 | 119      | 59.4        | 66.7                       | 60.5                        |
| Raymond Smith                                 | 21       | 61.2        | 66.7                       | 60.4                        |
| Amos L. Quick                                 | 58       | 52.4        | 40                         | 59.7                        |
| Christy Clark                                 | 98       | 62.1        | 50                         | 59.7                        |
| Becky Carney                                  | 102      | 67.0        | 50                         | 59.5                        |
| Carla Cunningham                              | 106      | 59.7        | 50                         | 59.3                        |
| Jean Farmer-Butterfield<br>(Resigned 7.16.20) | 24       | 55.0        | 80                         | 58.5                        |
| Gale Adcock                                   | 41       | 57.6        | 66.7                       | 56.7                        |
| Carolyn G. Logan                              | 101      | 62.7        | 50                         | 56.7                        |
| Yvonne Lewis Holley                           | 38       | 58.8        | 50                         | 56.4                        |
| Zack Hawkins                                  | 31       | 49.2        | 83.3                       | 55.5                        |
| Terence Everitt                               | 35       | 60.4        | 50                         | 54.4                        |



The following Representatives were was not present for any selected votes, and therefore were not included in NCFREE's 2020 Legislative Business Review:

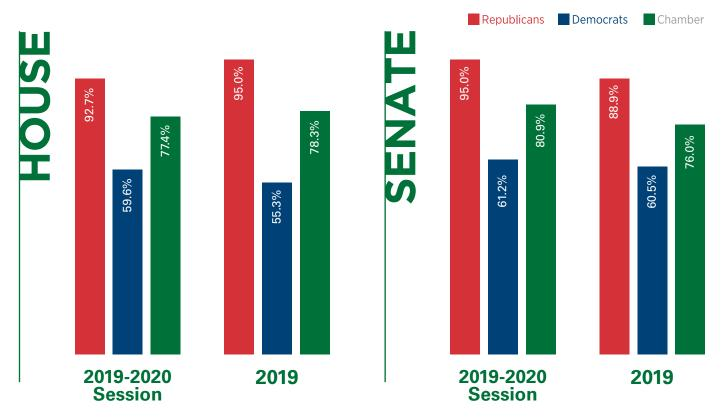
Linda Cooper-Suggs, District 24 (Appointed 7.27.20) Wes Schollander, District 74 (Appointed 8.19.20)



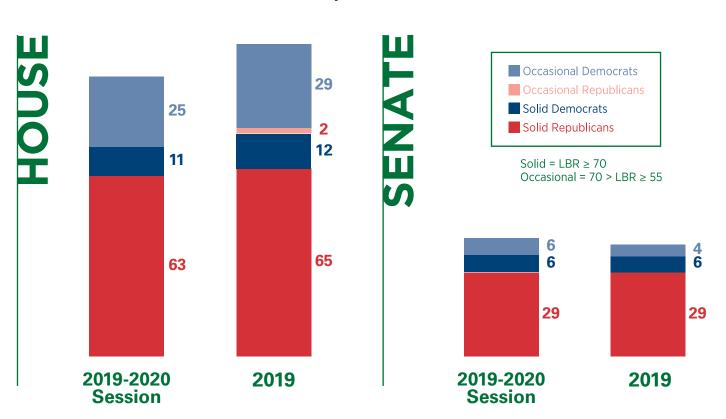


CONNECTING THE DOTS FOR DECISION-MAKERS

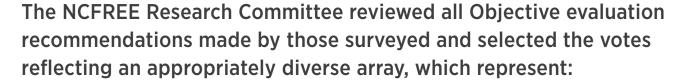
#### **AVERAGE LBR BY CHAMBER, 2019 vs. 2019-2020 SESSION**



#### SOLID AND OCCASIONAL SUPPORT by CHAMBER, 2019 vs. 2019-2020 SESSION



# The Methodology



- Meaningful issues to the business community;
- · Matters in which free enterprise principles were distinctly involved; and
- A clear distinction of legislative perspectives on business issues.

Voting histories were secured from the NC General Assembly website and matched against the preferred position on the selected vote to produce the **Objective** score. The objective score represents that percentage of time a legislator voted the preferred position.

Any excused vote was not included in the calculations, but a recorded "not voting" was considered and calculated as having not taken the preferred free enterprise position.

In terms of the votes selected for this analysis, finding absolute unanimity within the business community for any piece of legislation, let alone a single vote, is a challenge regardless of subject matter or constituency impacted.

Because the NCFREE LBR utilizes input from a large number of individuals within the business community familiar with what transpired during the legislative session, it is a broadbased approach that avoids being simply a characterization of lobbying successes or failures. This assures the NCFREE LBR is an impartial and unbiased evaluation of disposition and not simply a scorecard measuring a singular legislative agenda.

For calculation of **Objective** and **Subjective** scores to form an overall Legislative Business Rating for each legislator, the NCFREE Research Committee considered the overall tone and tenor of the current legislative environment, the partisan balance in both chambers, and the volume of significant and important issues that came to an actual vote during the session.

Consequently, the NCFREE Research
Committee decided to utilize a 2:1 weighted
calculation of 2019-2020 Objective to 2019
Subjective ratings to form the overall rating.
In 2019, the NCFREE Research committee
added another dimension to the overall rating
of legislators: if a legislator was a primary
sponsor of bills among those selected for the
2019 Objective rating, they received a "bonus"
credit of .25 added to their overall rating.

In effect, weighting the 2019-2020 **Objective** twice as much as the 2019 **Subjective** and adding a "bonus" credit for 2019 primary sponsorship prioritizes a legislator's voting record while highlighting those who champion legislation that positively impacts the business community.

# Selected Senate Votes

|         | O   |                                    |  | Preferred |
|---------|---|------------------------------------|--|-----------|
| Bill    | Short Title                                     | Primary Sponsors                   | Vote                                   | Vote      |
| HD 806  | Open Exercise & Fitness Facilities              | Not listed*                        | Conference Report Motion 8 to<br>Adopt | Aye       |
| SB 315  | North Carolina Farm Act of 2019-20              | Not listed*                        | Conference Report                      | Aye       |
| HB 118  | COVID-19 Liability Safe Harbor                  | Not listed*                        | Second Reading                         | Aye       |
| SB 704  | COVID-19 Recovery Act                           | Not listed*                        | Motion 9 to Concur                     | Aye       |
| SB720   | GSC Conforming Amends/<br>2019 Land-Use Changes | Not listed*                        | Second Reading                         | Aye       |
| HB 471  | Exempt Direct Primary Care from DOI Regs        | Not listed*                        | Second Reading                         | Aye       |
| SB 553  | Regulatory Reform Act of 2019                   | Not listed*                        | Motion 11 Veto Override                | Aye       |
| HB 645  | Revisions to Outdoor Advertising Laws           | Saine, Dixon, Jones, Wray          | Senate 2nd Reading                     | Aye       |
| SB 355  | Land-Use Regulatory Changes                     | Bishop, Newton, Searcy             | Senate 2nd Reading                     | Aye       |
| SB 553  | Regulatory Reform Act of 2019                   | Sanderson, Wells                   | Senate 2nd Reading                     | Aye       |
| SB 622  | Tax Reduction Act of 2019                       | Tillman, Hise, Newton              | Senate 2rd Reading                     | Aye       |
| SB 86   | Small Business Healthcare Act                   | Bishop, Krawiec, Edwards           | Senate 2nd Reading                     | Aye       |
| SB 315  | NC Farm Act                                     | B. Jackson, Sanderson, Johnson     | Senate 2nd reading                     | Aye       |
| SB 529  | Fees/Returned Checks                            | Gunn, D. Davis                     | Senate 2nd Reading                     | Aye       |
| HJR 253 | Confirm James Gilles/Industrial Commission      | Lewis                              | Senate 2nd                             | Aye       |
| HJR 254 | Confirm Ken Goodman/Industrial<br>Commission    | Lewis                              | Senate 2nd                             | Aye       |
| HJR 255 | Confirm Louis Bledsoe/Sp. Superior Ct.<br>Judge | Lewis                              | Senate 2nd                             | Aye       |
| HB 131  | Map Act   | Conrad, Lambeth, Potts,<br>Torbett | Senate 2nd Reading                     | Aye       |

<sup>\*</sup>Primary sponsors are not listed for selected 2020 bills. "Bonus" credit was only given to 2019 primary bill sponsors.

For additional information on legislation and votes referred to in this report, visit the NC General Assembly website at www.ncleg.gov.

# Selected House Votes

| Bill    | Short Title                                     | Primary Sponsors                         | Vote                       | Preferred<br>Vote |
|---------|---|--|----------------------------|-------------------|
| HB 536  | Temp Outdoor Restaurants for Outdoor<br>Seating | Not listed*                              | M11 Concur                 | Aye               |
| HB 806  | Open Exercise & Fitness Facilities              | Not listed*                              | Conference Report Adoption | Aye               |
| SB 315  | North Carolina Farm Act of 2019-20              | Not listed*                              | Conference Report Adoption | Aye               |
| HB 118  | COVID-19 Liability Safe Harbor                  | Not listed*                              | M11 Concur                 | Aye               |
| SB 704  | COVID-19 Recovery Act                           | Not listed*                              | Second Reading             | Aye               |
| HB 471  | Exempt Direct Primary Care from DOI Regs        | Not listed*                              | M11 Concur                 | Aye               |
| SB 529  | Fees/Returned Checks                            | Gunn, D. Davis                           | House 2nd Reading          | Aye               |
| SB 86   | Small Business Healthcare Act                   | Bishop, Krawiec, Edwards                 | House 2nd Reading          | Aye               |
| SB 86   | Small Business Healthcare Act                   | Bishop, Krawiec, Edwards                 | Second Reading             | Nay               |
| SB 553  | Regulatory Reform Act of 2019                   | Sanderson, Wells                         | House 3rd Reading          | Aye               |
| HB 645  | Revisions to Outdoor Advertising Laws           | Saine, Dixon, Jones, Wray                | House 2nd Reading          | Aye               |
| HB 645  | Revisions to Outdoor Advertising Laws           | Saine, Dixon, Jones, Wray                | M11 Concur                 | Aye               |
| HB 675  | 2019 Building Code Regulatory Reform            | Brody, Riddell, Hardister,<br>Richardson | House 2nd Reading          | Aye               |
| SB 315  | NC Farm Act                                     | B. Jackson, Sanderson, Johnson           | House 2nd Reading          | Aye               |
| HJR 254 | Confirm Ken Goodman/Industrial Commission       | Lewis                                    | House 2nd Reading          | Aye               |
| HJR 255 | Confirm Louis Bledsoe/Sp. Superior Ct. Judge    | Lewis                                    | House 2nd Reading          | Aye               |
| HB 131  | Map Act   | Conrad, Lambeth, Potts, Torbett          | House 2nd Reading          | Aye               |
| SB 310  | Electric Co-Op Rural Broadband Services         | Brown, Newton, Woodard                   | House 2nd reading          | Aye               |

<sup>\*</sup>Primary sponsors are not listed for selected 2020 bills. "Bonus" credit was only given to 2019 primary bill sponsors.

For additional information on legislation and votes referred to in this report, visit the NC General Assembly website at www.ncleg.gov.

#### **About the North Carolina Free**

#### **Enterprise Foundation**



NC FreeEnterprise Foundation (NCFREE) is the premier research organization in the state seeking to provide non-partisan analysis of the political landscape and its impact on North Carolina's business environment.



Anna Beavon Gravely, Executive Director North Carolina FreeEnterprise Foundation P.O. Box 12406 Raleigh, NC 27605-2406

